



## **FLOOR PLANS**

**BUILDING 1** 



PORT DE LA MER Le Ciel

LEVEL



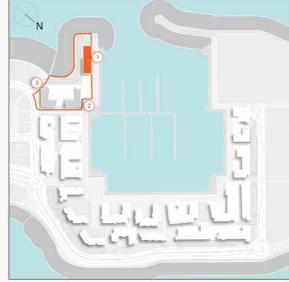
1 BEDROOM

APARTMENT TYPE 1

LEVEL 2



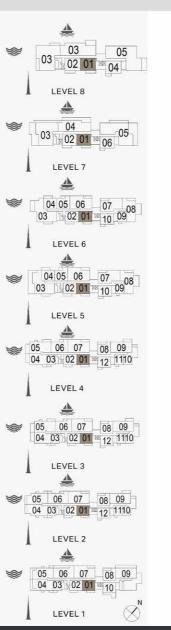
1 BEDROOM APARTMENT TYPE 2 **BUILDING 1** LEVEL 2,3,4,5,6 -



UNIT NO.		SUITE AREA		BALCONY AREA		TOTAL		
		SQM	SQFT	SQM	SQFT	SQM	SQFT	
211	311	411	68.84	740.99	4.27	45.96	73.11	786.95
509	609							

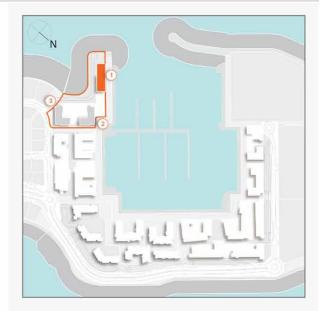
Disclaimer: Plans, details and unit orientation included are indicative only and are subject to change by the developer/seller at its sole discretion without notice and/or liability. All images, including features, finishes, furnishings, view and scale are illustrative only. Final areas, orientation, dimensions, layout and materials may differ from those stated.

#### PORT DE LA MER Le Ciel

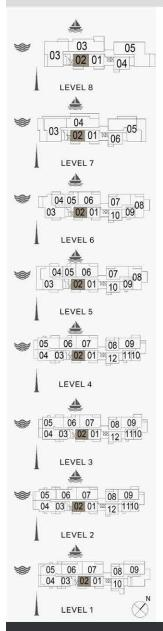




#### 2 BEDROOM APARTMENT TYPE 1 **BUILDING 1** LEVEL 1,2,3,4,5,6,7,8 -



UNIT NO.		SUITE AREA		BALCONY AREA		TOTAL		
		SQM	SQFT	SQM	SQFT	SQM	SQFT	
101	201	301	104.37	1123.43	13.97	150.37	118.34	1273.80
401	501	601						
701								
	801		104.35	1123.21	13.97	150.37	118.32	1273.59

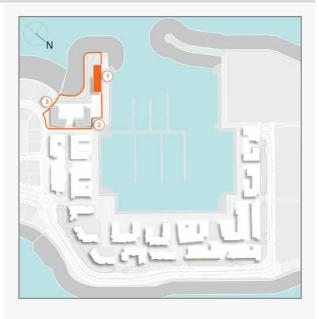




UNIT NO.		SUITE AREA		BALCONY AREA		TOTAL AREA		
		SQM	SQFT	SQM	SQFT	SQM	SQFT	
102	202	302		1119.98	13.97	150.37	118.02	1270.36
402	502	602	104.05					
702		110000				MACSNO.		
	802		104.00	1119.45	13.97	150.37	117.97	1269.82

2 BEDROOM APARTMENT TYPE 2 BUILDING 1 -

LEVEL 1,2,3,4,5,6,7,8



Disclaimer: Plans, details and unit orientation included are indicative only and are subject to change by the developer/seller at its sole discretion without notice and/or liability. All images, including features, finishes, furnishings, view and scale are illustrative only. Final areas, orientation, dimensions, layout and materials may differ from those stated.

-

06 07

LEVEL 4

4

LEVEL 3

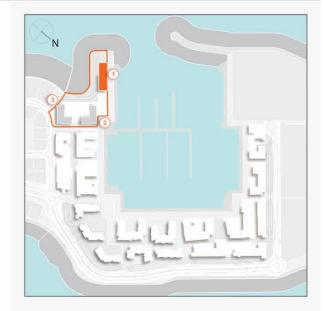
LEVEL 2

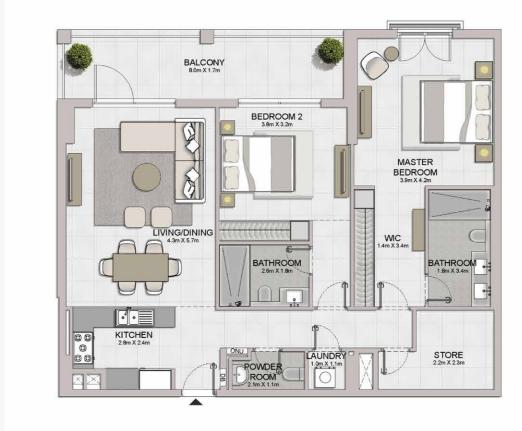
LEVEL 1


04 03 02 01 12 1110

08 0

#### PORT DE LA MER Le Ciel











UNIT NO.		SUITE AREA		BALCONY AREA		TOTAL AREA		
		SQM	SQFT	SQM	SQFT	SQM	SQFT	
212	312	412	104.45	1124.29	7.33	78.90	111.78	1203.19
510	610	706						
804		1				_		

2 BEDROOM APARTMENT TYPE 4 BUILDING 1 -

LEVEL 2,3,4,5,6,7,8



Disclaimer: Plans, details and unit orientation included are indicative only and are subject to change by the developer/seller at its sole discretion without notice and/or liability. All images, including features, finishes, furnishings, view and scale are illustrative only. Final areas, orientation, dimensions, layout and materials may differ from those stated.

#### PORT DE LA MER Le Ciel



BEDROOM 2 3 8m X 3 2m TERRACE 9 2m X 15m	KITCHEN 28m X24m Control 28m X24m X24m Control 28m X24m X24m Control 28m X24m X24m X24m X24m X24m X24m X24m X24	MASTER BEDROOM 4.0m X4.3m
	3.8m X 3.	

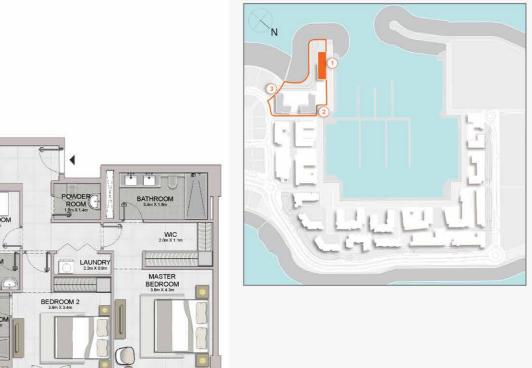
UNIT NO.	SUITE AREA		BALCONY AREA		TOTAL AREA	
	SQM	SQFT	SQM	SQFT	SQM	SQFT
110	104.45	1124.29	31.59	340.03	136.04	1464.32



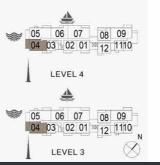


Disclaimer: Plans, details and unit orientation included are indicative only and are subject to change by the developer/seller at its sole discretion without notice and/or liability. All images, including features, finishes, furnishings, view and scale are illustrative only. Final areas, orientation, dimensions, layout and materials may differ from those stated.

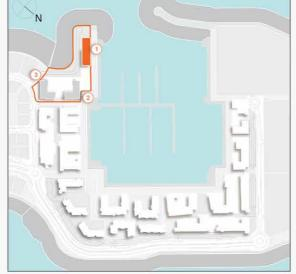
#### PORT DE LA MER Le Ciel



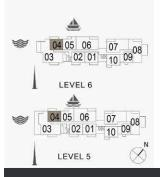




UNIT NO.			SUITE		BALCONY AREA		TOTAL AREA	
		SQM	SQFT	SQM	SQFT	SQM	SQFT	
304	404	149.65	1610.82	35.34	380.40	184.99	1991.22	







UNIT NO.		SUITE AREA		000000	CONY REA	TOTAL AREA	
		SQM	SQFT	SQM	SQFT	SQM	SQFT
504	604	104.32	1122.89	15.59	167.81	119.91	1290.70

Disclaimer: Plans, details and unit orientation included are indicative only and are subject to change by the developer/seller at its sole discretion without notice and/or liability. All images, including features, finishes, furnishings, view and scale are illustrative only. Final areas, orientation, dimensions, layout and materials may differ from those stated.



1

04 05 06 07 0 03 1 02 01 10 09

LEVEL 6

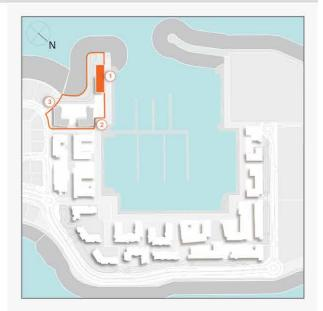
04 05 06 07 03 02 01 ™ 10

LEVEL 5

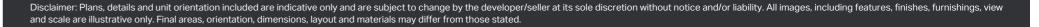
#### PORT DE LA MER Le Ciel

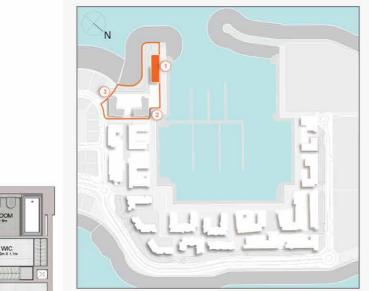


#### 2 BEDROOM APARTMENT TYPE 8 **BUILDING 1** LEVEL 5,6 -



UNIT NO.			SUITE AREA		BALCONY AREA		TOTAL AREA	
		SQM	SQFT	SQM	SQFT	SQM	SQFT	
505	605	113.37	1220.30	7.65	82.34	121.02	1302.65	







UNIT NO.	SUITE AREA		BALCONY AREA		TOTAL AREA	
	SQM	SQFT	SQM	SQFT	SQM	SQFT
204	179.84	1935.78	27.58	296.87	207.42	2232.65

08 0 03 02 01 12 1110 LEVEL 2

> Disclaimer: Plans, details and unit orientation included are indicative only and are subject to change by the developer/seller at its sole discretion without notice and/or liability. All images, including features, finishes, furnishings, view and scale are illustrative only. Final areas, orientation, dimensions, layout and materials may differ from those stated.

PORT DE LA MER Le Ciel

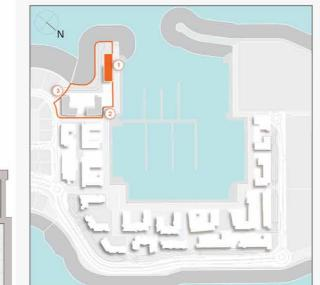
3 BEDROOM APARTMENT TYPE 1A **BUILDING 1** LEVEL 1 -



UNIT NO.		JITE REA	BALCONY AREA		TOTAL AREA	
	SQM	SQFT	SQM	SQFT	SQM	SQFT
104	179.84	1935.78	39.34	423.45	219.18	2359.23



~





UNIT NO.	SUITE		BALCONY AREA		TOTAL AREA	
	SQM	SQFT	SQM	SQFT	SQM	SQFT
205	180.74	1945.47	28.38	305.48	209.12	2250.95

05 06 07 08 09 04 03 02 01 12 1110 LEVEL 2

> Disclaimer: Plans, details and unit orientation included are indicative only and are subject to change by the developer/seller at its sole discretion without notice and/or liability. All images, including features, finishes, furnishings, view and scale are illustrative only. Final areas, orientation, dimensions, layout and materials may differ from those stated.

PORT DE LA MER Le Ciel

3 BEDROOM APARTMENT TYPE 2A **BUILDING 1** LEVEL 1 -

SUITE

AREA

UNIT NO.

105

BALCONY

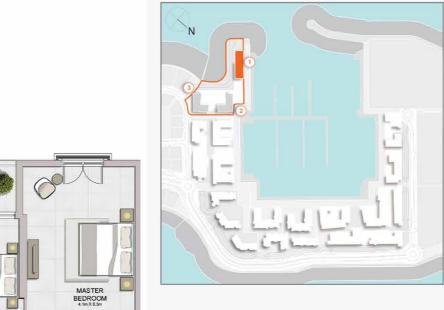
AREA

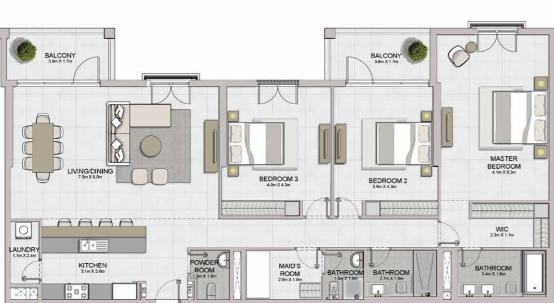
SQM SQFT SQM SQFT SQM SQFT

180.74 1945.47 40.05 431.09 220.79 2376.56









.

UNIT NO.	SUITE AREA		BALCONY AREA		TOTAL AREA	
	SQM	SQFT	SQM	SQFT	SQM	SQFT
206	181.59	1954.62	15.45	166.30	197.04	2120.92



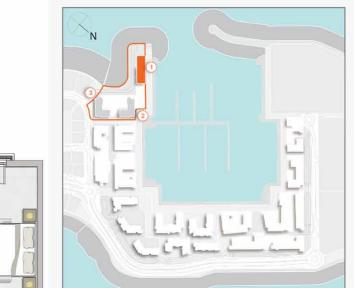
Disclaimer: Plans, details and unit orientation included are indicative only and are subject to change by the developer/seller at its sole discretion without notice and/or liability. All images, including features, finishes, furnishings, view and scale are illustrative only. Final areas, orientation, dimensions, layout and materials may differ from those stated.

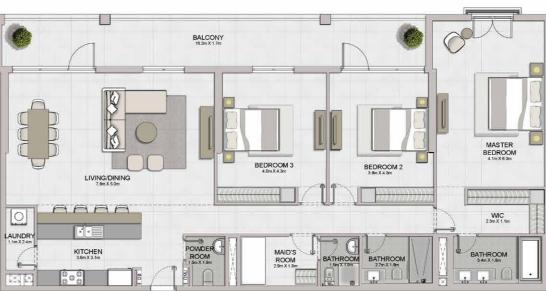


1

PORT DE LA MER Le Ciel

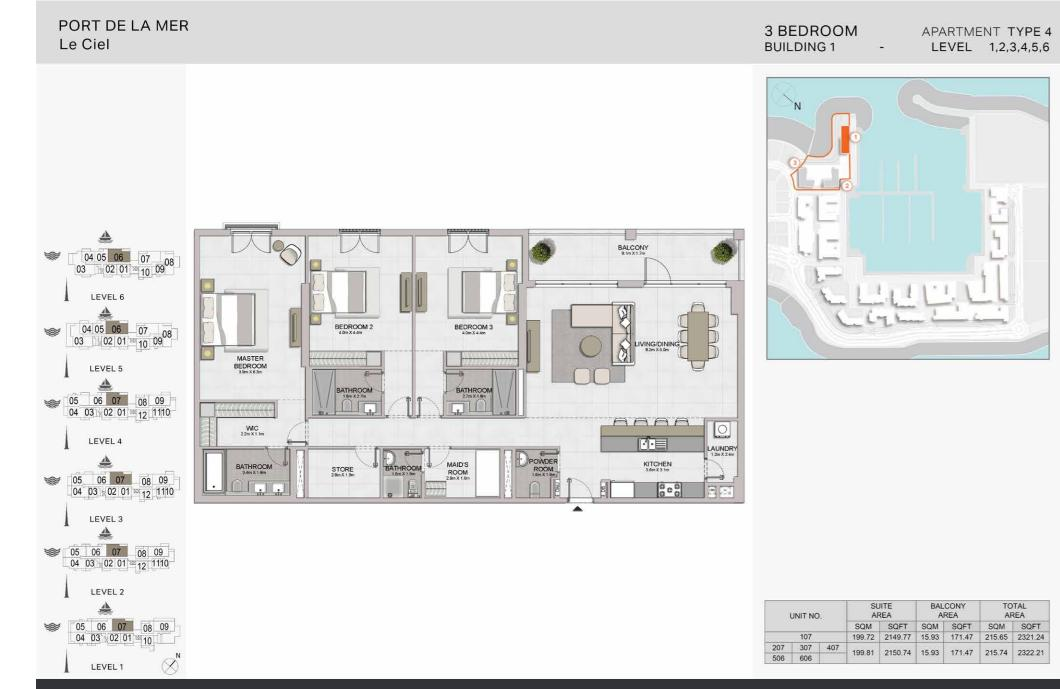
3 BEDROOM APARTMENT TYPE 3A **BUILDING 1** LEVEL 1 -





UNIT NO.	SUITE AREA		BALCONY AREA		TOTAL AREA	
	SQM	SQFT	SQM	SQFT	SQM	SQFT
106	181.59	1954.62	31.71	341.32	213.30	2295.94





Disclaimer: Plans, details and unit orientation included are indicative only and are subject to change by the developer/seller at its sole discretion without notice and/or liability. All images, including features, finishes, furnishings, view and scale are illustrative only. Final areas, orientation, dimensions, layout and materials may differ from those stated.

S 05

05 06 07 08 09 04 03 02 01 212 1110

LEVEL 4

 05
 06
 07
 08
 09

 04
 03<∞02</td>
 01
 ∞12
 1110

LEVEL 3

4

ST 05 06 07 08 09

LEVEL 2

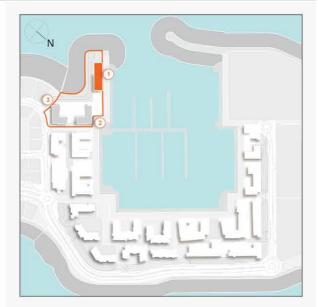
04 03 02 01 12 1110

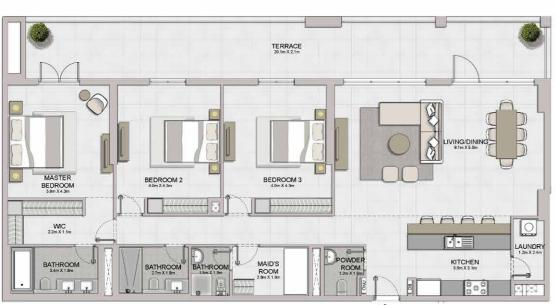
PORT DE LA MER Le Ciel

#### 3 BEDROOM APARTMENT TYPE 5 **BUILDING 1** LEVEL 2,3,4 -



UNIT NO.		AREA		AREA		AREA			
			SQM	SQFT	SQM	SQFT	SQM	SQFT	l
209	309	409	173.39	1866.35	18.83	202.68	192.22	2069.04	l





UNIT NO.	SUITE AREA		BALCONY AREA		TOTAL AREA	
	SQM	SQFT	SQM	SQFT	SQM	SQFT
109	173.38	1866.25	47.02	506.12	220.40	2372.37



Disclaimer: Plans, details and unit orientation included are indicative only and are subject to change by the developer/seller at its sole discretion without notice and/or liability. All images, including features, finishes, furnishings, view and scale are illustrative only. Final areas, orientation, dimensions, layout and materials may differ from those stated.

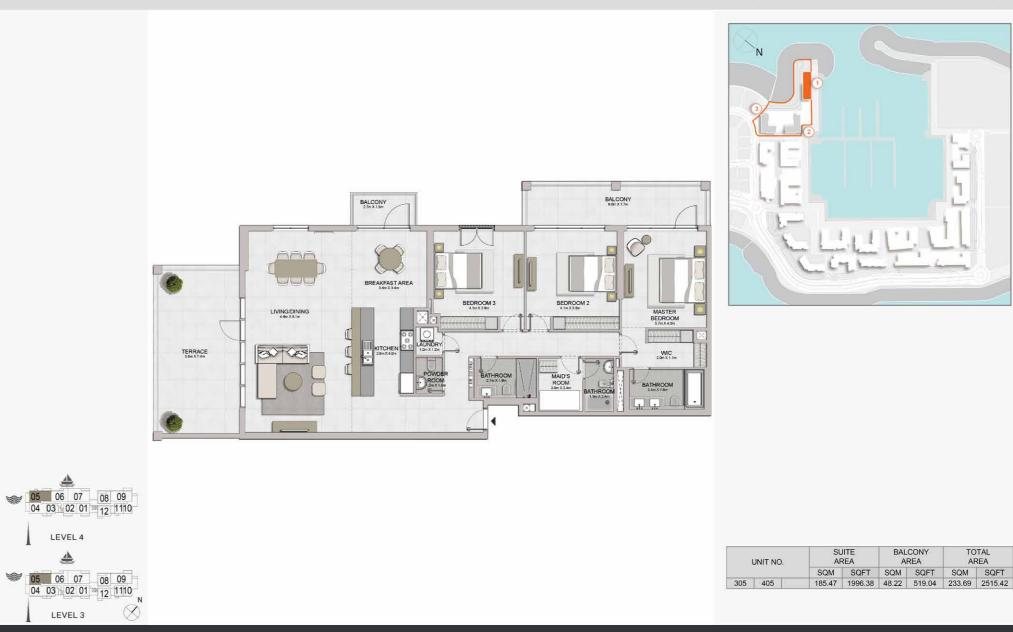
1

LEVEL 4

LEVEL 3

PORT DE LA MER Le Ciel

3 BEDROOM APARTMENT TYPE 6 **BUILDING 1** LEVEL 3,4 - <del>. .</del>





LEVEL 4

LEVEL 3

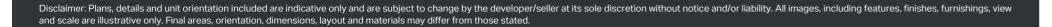
-

05 06 07 08 09 04 03 x 02 01 12 1110









PORT DE LA MER Le Ciel

BALCONY 8.0m X 1.7m

R

STORE 3.0m X 1.8m

POWDER ROOM

LIVING/DINING 8.1m X 5.0m

LAUNDRY 1.2m X 2.4m

-

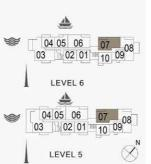
MM

AAAA

KITCHEN 3.6m X 3.1m

000





UNIT NO.		57.57	SUITE		BALCONY AREA		TOTAL AREA	
		SQM	SQFT	SQM	SQFT	SQM	SQFT	
507	607	183.13	1971.19	15.93	171.47	199.06	2142.66	

Disclaimer: Plans, details and unit orientation included are indicative only and are subject to change by the developer/seller at its sole discretion without notice and/or liability. All images, including features, finishes, furnishings, view and scale are illustrative only. Final areas, orientation, dimensions, layout and materials may differ from those stated.



# **BUILDING 1**



Disclaimer: Plans, details and unit orientation included are indicative only and are subject to change by the developer/seller at its sole discretion without notice and/or liability. All images, including features, finishes, furnishings, view and scale are illustrative only. Final areas, orientation, dimensions, layout and materials may differ from those stated.

PORT DE LA MER Le Ciel



WIC 23m X 12m

BEDROOM 4



UNIT NO.	SUITE AREA		BALCONY AREA		TOTAL AREA	
	SQM	SQFT	SQM	SQFT	SQM	SQFT
503	247.01	2658.79	114.41	1231.50	361.42	3890.29

Disclaimer: Plans, details and unit orientation included are indicative only and are subject to change by the developer/seller at its sole discretion without notice and/or liability. All images, including features, finishes, furnishings, view and scale are illustrative only. Final areas, orientation, dimensions, layout and materials may differ from those stated.

BALCONY B0mX 15m

BEDROOM 3 4.1m X 4.2m

-

BEDROOM

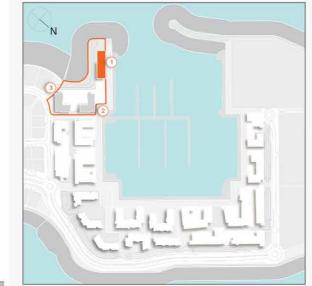
WIC MARX 12m

MASTER BEDROOM

5

TERRACE

TERRACE





UNIT NO.	SUITE		BALCONY AREA		TOTAL AREA	
	SQM	SQFT	SQM	SQFT	SQM	SQFT
603	247.01	2658.79	48.72	524.42	295.73	3183.21

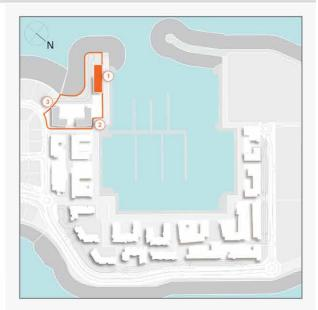
04 05 06 07 02 01 10 09 LEVEL 6

Disclaimer: Plans, details and unit orientation included are indicative only and are subject to change by the developer/seller at its sole discretion without notice and/or liability. All images, including features, finishes, furnishings, view and scale are illustrative only. Final areas, orientation, dimensions, layout and materials may differ from those stated.



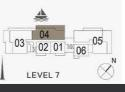
PORT DE LA MER Le Ciel

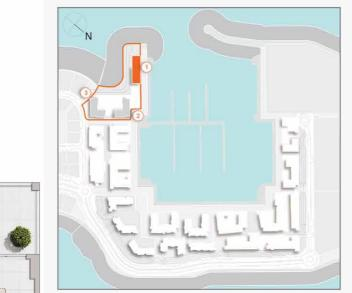
#### 4 BEDROOM APARTMENT TYPE 3 **BUILDING 1** LEVEL 7 -





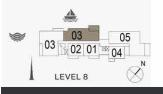
UNIT NO.	SUITE AREA		BALCONY AREA		TOTAL AREA	
	SQM	SQFT	SQM	SQFT	SQM	SQFT
704	221.89	2388.40	71.01	764.35	292.90	3152.75







UNIT NO.	SUITE AREA		BALCONY AREA		TOTAL AREA	
	SQM	SQFT	SQM	SQFT	SQM	SQFT
803	221.89	2388.40	31.10	334.76	252.99	2723.16

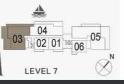


Disclaimer: Plans, details and unit orientation included are indicative only and are subject to change by the developer/seller at its sole discretion without notice and/or liability. All images, including features, finishes, furnishings, view and scale are illustrative only. Final areas, orientation, dimensions, layout and materials may differ from those stated.



#### PORT DE LA MER Le Ciel





UNIT NO.		SUITE AREA		BALCONY AREA		TOTAL AREA	
	SQM	SQFT	SQM	SQFT	SQM	SQFT	
703	532.38	5730.49	232.62	2503.90	765.00	8234.39	

1



Disclaimer: Plans, details and unit orientation included are indicative only and are subject to change by the developer/seller at its sole discretion without notice and/or liability. All images, including features, finishes, furnishings, view and scale are illustrative only. Final areas, orientation, dimensions, layout and materials may differ from those stated.

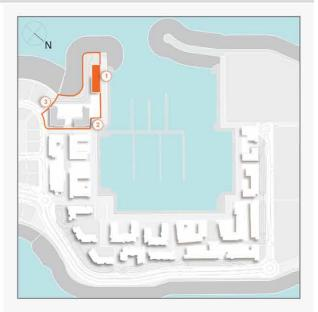


1

PORT DE LA MER Le Ciel

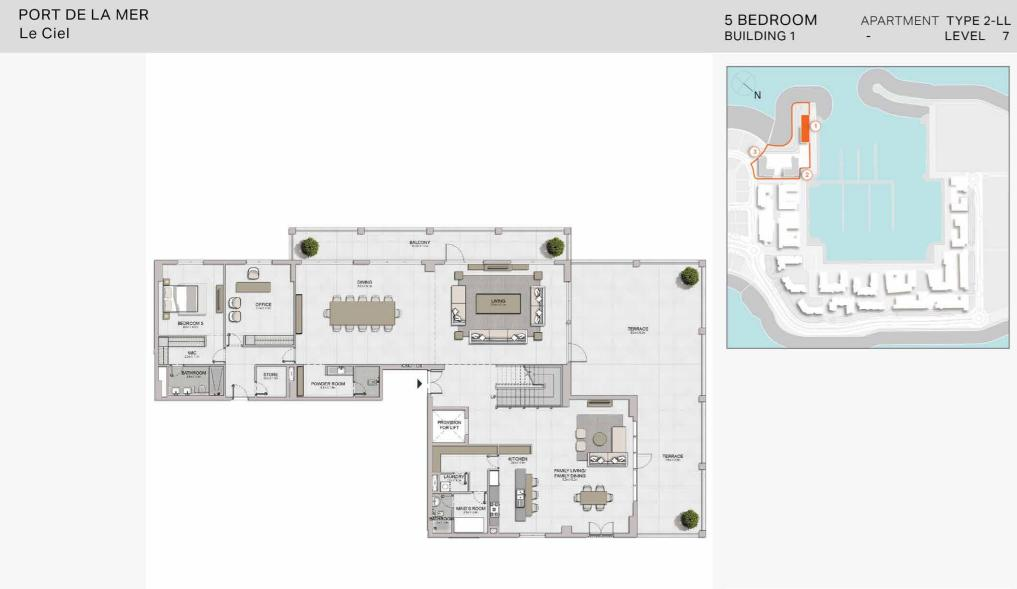


5 BEDROOM APARTMENT TYPE 1-RF **BUILDING 1** LEVEL RF -



UNIT NO.	SUITE AREA		BALCONY AREA		TOTAL AREA	
	SQM	SQFT	SQM	SQFT	SQM	SQFT
703	532.38	5730.49	232.62	2503.90	765.00	8234.39

03 ROOF LEVEL



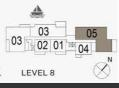


UNIT NO.	SUITE AREA		BALCONY AREA		TOTAL AREA	
	SQM	SQFT	SQM	SQFT	SQM	SQFT
705	654.72	7047.35	397.25	4275.96	1051.97	11323.31

Disclaimer: Plans, details and unit orientation included are indicative only and are subject to change by the developer/seller at its sole discretion without notice and/or liability. All images, including features, finishes, furnishings, view and scale are illustrative only. Final areas, orientation, dimensions, layout and materials may differ from those stated.

PORT DE LA MER Le Ciel





1

UNIT NO.		JITE REA	BALCONY AREA		TOTAL AREA	
	SQM	SQFT	SQM	SQFT	SQM	SQFT
705	654.72	7047.35	397.25	4275.96	1051.97	11323.3

### **BUILDING 1** LEVEL RF

APARTMENT TYPE 2-RF

**5 BEDROOM** 



UNIT NO.		JITE REA	2000	.CONY REA	TOTAL AREA	
	SQM	SQFT	SQM	SQFT	SQM	SQFT
705	654.72	7047.35	397.25	4275.96	1051.97	11323.31

ROOF

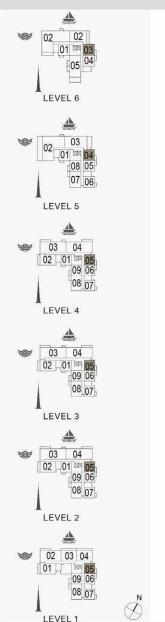
Disclaimer: Plans, details and unit orientation included are indicative only and are subject to change by the developer/seller at its sole discretion without notice and/or liability. All images, including features, finishes, furnishings, view and scale are illustrative only. Final areas, orientation, dimensions, layout and materials may differ from those stated.



## **FLOOR PLANS**

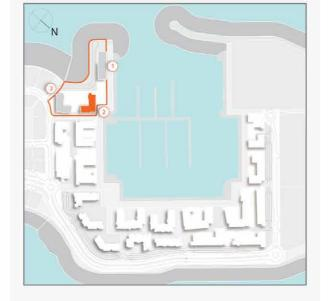
**BUILDING 2** 







I BEDROOM		APARTM	ENT TYPE 1
BUILDING 2	-	LEVEL	1, 2, 3, 4, 5, 6



ĩ	JNIT NO			SUITE AREA		CONY REA	TOTAL AREA		
			SQM	SQFT	SQM	SQFT	SQM	SQFT	
105	205	305	69.03	743.03	5.41	58.23	74.44	001 07	
	405		09.03	743.03	0.41	30.23	74.44	801.27	
504		69.20	744.86	5.41	58.23	74.61	803.10		
603		69.15	744.32	5.41	58.23	74.56	802.56		

Disclaimer: Plans, details and unit orientation included are indicative only and are subject to change by the developer/seller at its sole discretion without notice and/or liability. All images, including features, finishes, furnishings, view and scale are illustrative only. Final areas, orientation, dimensions, layout and materials may differ from those stated.

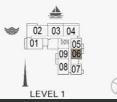
#### PORT DE LA MER Le Ciel





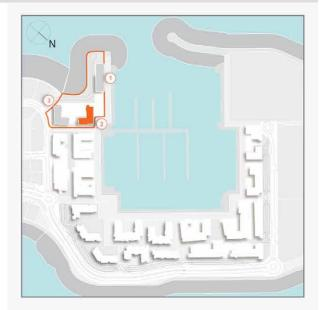








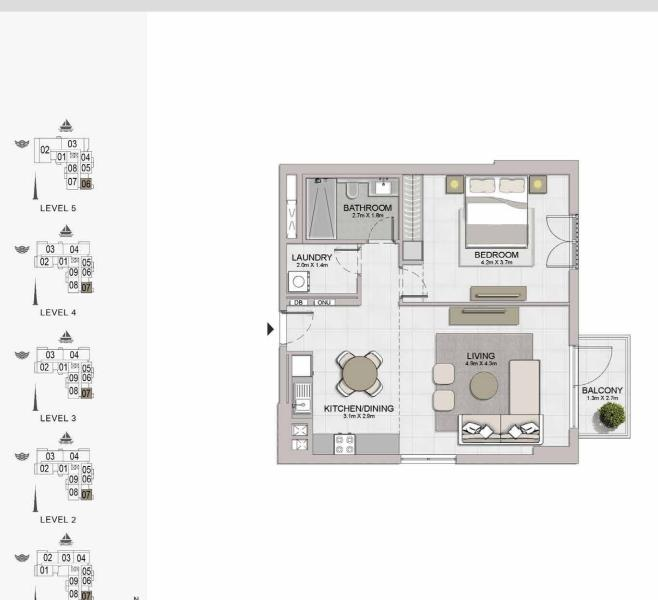
BEDROOM		APARTMI	ENT TYPE 2
BUILDING 2	-	LEVEL	1, 2, 3, 4, 5, 6



UNIT NO.			JITE REA		CONY REA		DTAL REA
		SQM	SQFT	SQM	SQFT	SQM	SQFT
	106	69.04	743.14	5.41	58.23	74.45	801.37
	206	69.05	743.25	5.41	58.23	74.46	801.48
306	406	69.03	743.03	5.41	58.23	74.44	801.27
505	604	69.02	742.93	5.41	58.23	74.43	801.16



LEVEL 1



BEDROOM		APARTM	ENT TYPE 3
UILDING 2	-	LEVEL	1, 2, 3, 4, 5



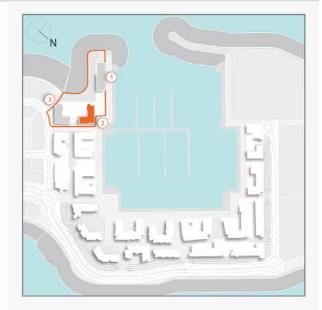
1	JNIT NO	i;	1.	JITE REA	350000	CONY REA		NTAL REA
			SQM	SQFT	SQM	SQFT	SQM	SQFT
107	207	307	68.84	740.99	4 27	27 45.96	73.11	786.95
407	506	- 68	00.04	740.99	4.21	40.90	7.5.11	/00.90

Disclaimer: Plans, details and unit orientation included are indicative only and are subject to change by the developer/seller at its sole discretion without notice and/or liability. All images, including features, finishes, furnishings, view and scale are illustrative only. Final areas, orientation, dimensions, layout and materials may differ from those stated.

PORT DE LA MER Le Ciel



BEDROOM		APARTM	ENT TYPE 4	
BUILDING 2	÷	LEVEL	1, 2, 3, 4, 5	

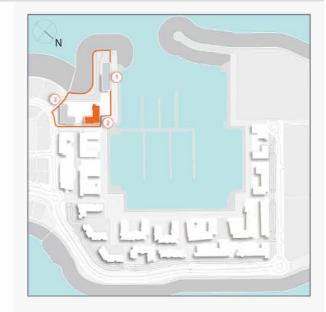


ı	JNIT NO	6		JITE REA	350000	BALCONY AREA		TAL REA
			SQM	SQFT	SQM	SQFT	SQM	SQFT
109	209	309	68 90	741.63	6.99	75.24	75.89	816 87
409	508	68.90	06.90	/41.03	0.99	75.24	/ 5.89	010.0/





1 BEDROOM		APARTM	ENT TYPE 5
BUILDING 2	-	LEVEL	2, 3, 4, 5, 6



UNIT NO. AREA				CONY REA	TOTAL AREA			
			SQM	SQFT	SQM	SQFT	SQM	SQFT
	201		69.00	742.71	4.27	45.96	73.27	788.67
301	401	501	68.99	740.00	4.07	45.00	73.26	700 50
601		66.99	742.60	4.27	45.96	13.20	73.26 788.56	

Disclaimer: Plans, details and unit orientation included are indicative only and are subject to change by the developer/seller at its sole discretion without notice and/or liability. All images, including features, finishes, furnishings, view and scale are illustrative only. Final areas, orientation, dimensions, layout and materials may differ from those stated.

#### PORT DE LA MER Le Ciel

09

LEVEL 4

03 04

LEVEL 2

LEVEL 1

09 0 08\_07

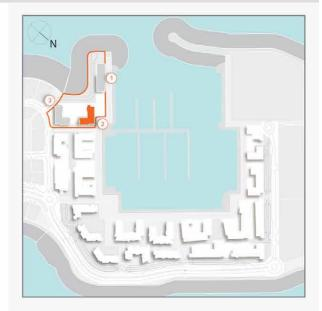
02

02

1

1 01 4

-09

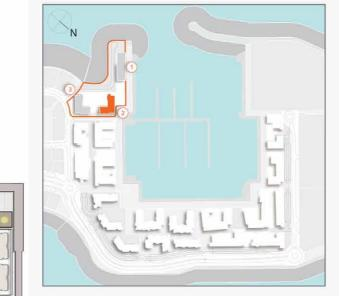




UNIT NO.		1000	REA	10792035	CONY	TOTAL AREA	
		SQM	SQFT	SQM	SQFT	SQM	SQFT
101	202	105.87	1139.58	13.97	150.37	119.84	1289.95
302	402	105.88	1139.68	13.97	150.37	119.85	1290.05

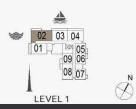
#### 2 BEDROOM APARTMENT TYPE 2 BUILDING 2 - LEVEL 1





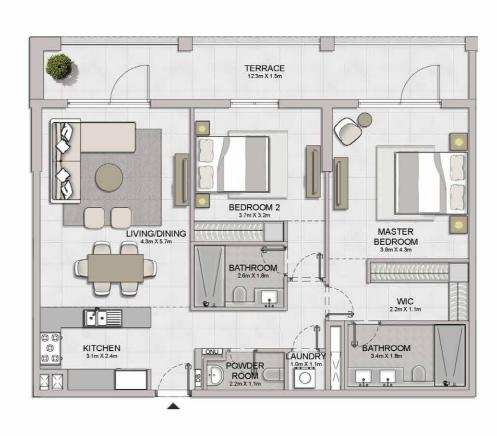


UNIT NO.	AREA		BALCONY AREA		TOTAL AREA	
	SQM	SQFT	SQM	SQFT	SQM	SQFT
102	143.78	1547.64	14.02	150.91	157.80	1698.55



Disclaimer: Plans, details and unit orientation included are indicative only and are subject to change by the developer/seller at its sole discretion without notice and/or liability. All images, including features, finishes, furnishings, view and scale are illustrative only. Final areas, orientation, dimensions, layout and materials may differ from those stated.

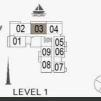
#### PORT DE LA MER Le Ciel

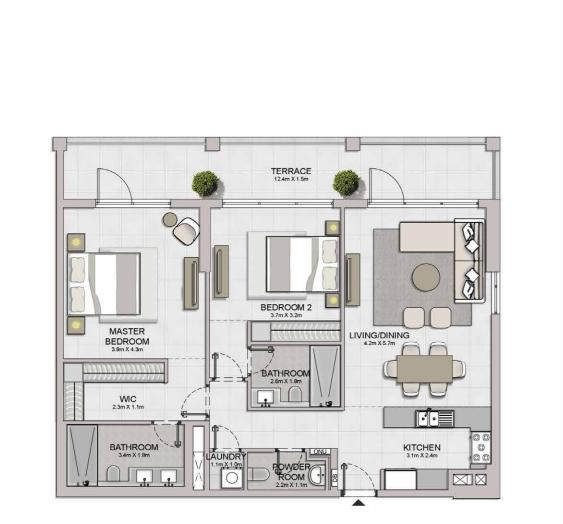


#### 2 BEDROOM APARTMENT TYPE 3 BUILDING 2 - LEVEL 1

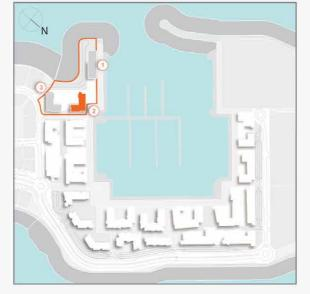


UNIT NO.		SUITE AREA		BALCONY AREA		TOTAL	
	SQM	SQFT	SQM	SQFT	SQM	SQFT	
103	104.46	1124.40	21.74	234.01	126.20	1358.41	





BEDROOM		APARTME	ENT	TYPE 4
BUILDING 2	-	LEVEL	1	



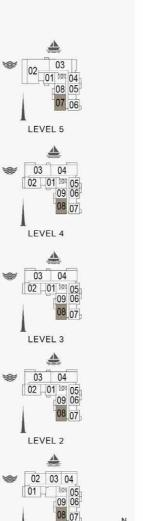
UNIT NO.		JITE REA	BALCONY AREA		TOTAL AREA	
	SQM	SQFT	SQM	SQFT	SQM	SQFT
104	103.95	1118.91	21.65	233.04	125.60	1351.95



Disclaimer: Plans, details and unit orientation included are indicative only and are subject to change by the developer/seller at its sole discretion without notice and/or liability. All images, including features, finishes, furnishings, view and scale are illustrative only. Final areas, orientation, dimensions, layout and materials may differ from those stated.

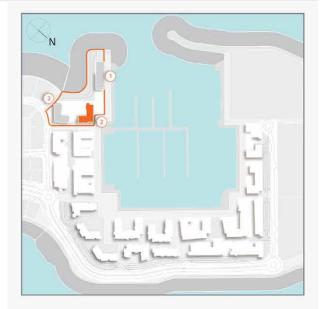
LEVEL 1

#### PORT DE LA MER Le Ciel



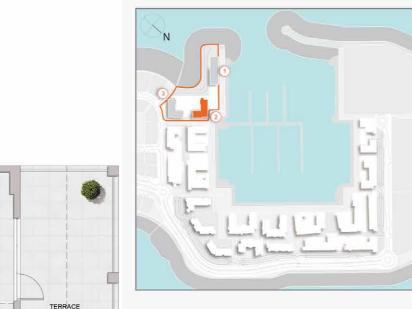


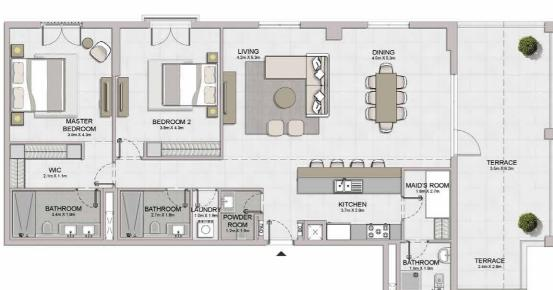
2 BEDROOM APARTMENT TYPE 5 **BUILDING 2** - LEVEL 1, 2, 3, 4, 5



UNIT NO.			JITE REA		CONY REA		REA	
			SQM	SQFT	SQM	SQFT	SQM	SQFT
108	208	308	104 40	101.10 1100.75		75.24	111.39	1198 99
408		104.40	1123.75	6.99	/5.24	111.39	1198.99	
507		104.83	1128.38	6.99	75.24	111.82	1203.62	

#### 2 BEDROOM APARTMENT TYPE 6 BUILDING 2 - LEVEL 5



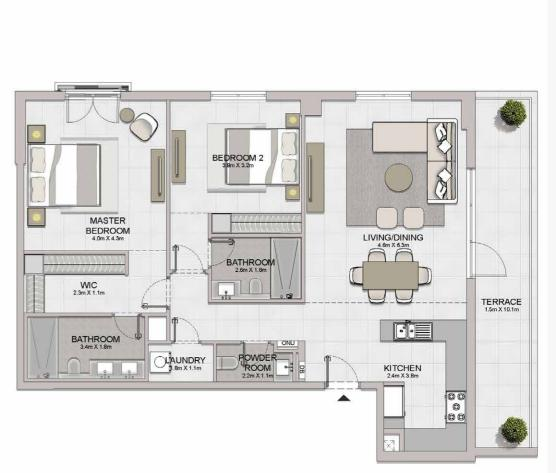


UNIT NO.	SUITE AREA		BALCONY AREA		TOTAL AREA	
	SQM	SQFT	SQM	SQFT	SQM	SQFT
503	147.69	1589.72	35.70	384.27	183.39	1973.99



Disclaimer: Plans, details and unit orientation included are indicative only and are subject to change by the developer/seller at its sole discretion without notice and/or liability. All images, including features, finishes, furnishings, view and scale are illustrative only. Final areas, orientation, dimensions, layout and materials may differ from those stated.

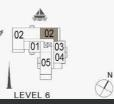
#### PORT DE LA MER Le Ciel



#### 2 BEDROOM APARTMENT TYPE 7 BUILDING 2 - LEVEL 6

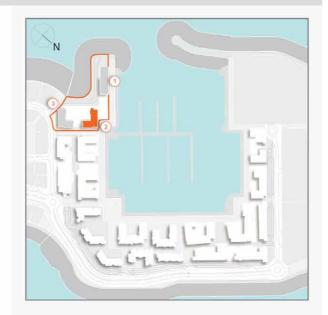


UNIT NO.		SUITE AREA		BALCONY AREA		TOTAL AREA	
	SQM	SQFT	SQM	SQFT	SQM	SQFT	
602	114.35	1230.85	17.64	189.88	131.99	1420.73	

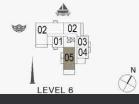




2 BEDROOM APARTMENT TYPE 8 BUILDING 2 - LEVEL 6



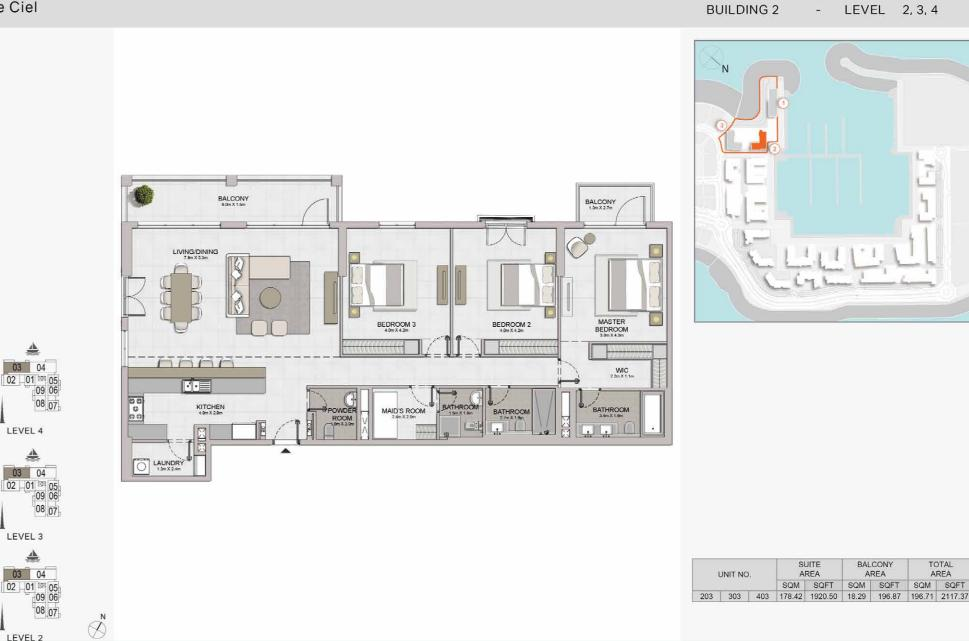
UNIT NO.		AREA		BALCONY AREA		TOTAL AREA	
	SQM	SQFT	SQM	SQFT	SQM	SQFT	
605	140.67	1514.16	47.06	506.55	187.73	2020.7	



Disclaimer: Plans, details and unit orientation included are indicative only and are subject to change by the developer/seller at its sole discretion without notice and/or liability. All images, including features, finishes, furnishings, view and scale are illustrative only. Final areas, orientation, dimensions, layout and materials may differ from those stated.

02

PORT DE LA MER Le Ciel



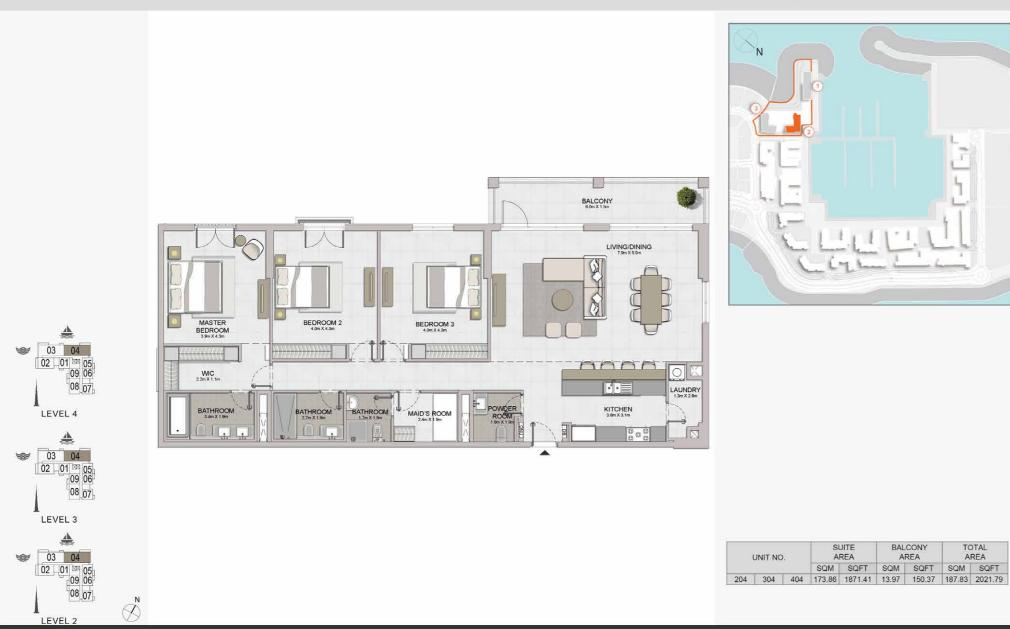
3 BEDROOM

APARTMENT TYPE 1

TOTAL AREA

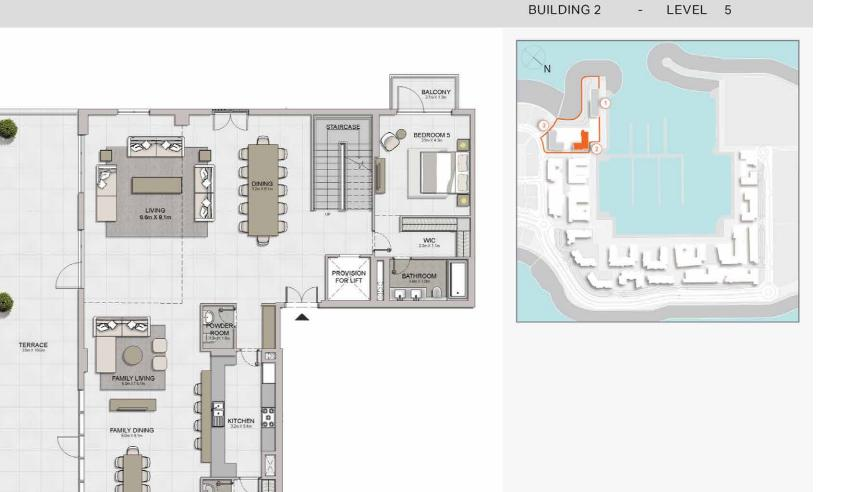


#### 3 BEDROOM APARTMENT TYPE 2 **BUILDING 2** - LEVEL 2, 3, 4



Disclaimer: Plans, details and unit orientation included are indicative only and are subject to change by the developer/seller at its sole discretion without notice and/or liability. All images, including features, finishes, furnishings, view and scale are illustrative only. Final areas, orientation, dimensions, layout and materials may differ from those stated.

PORT DE LA MER Le Ciel



**5 BEDROOM** 

APARTMENT TYPE 1

07 0 LEVEL 5

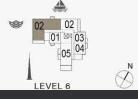
UNIT NO.		AREA		BALCONY AREA		TOTAL AREA	
	SQM	SQFT	SQM	SQFT	SQM	SQFT	
502	493.68	5313.93	181.55	1954.19	675.23	7268.12	

Disclaimer: Plans, details and unit orientation included are indicative only and are subject to change by the developer/seller at its sole discretion without notice and/or liability. All images, including features, finishes, furnishings, view and scale are illustrative only. Final areas, orientation, dimensions, layout and materials may differ from those stated.

MAID'S ROOM



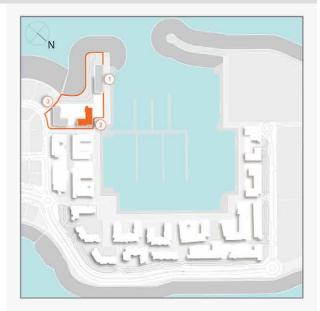
BALCONY 2/mx13m	N				
	UNIT NO.	SUITE AREA SQM SQFT	BALCONY AREA SQM SQFT	TOTA ARE	
	502		181.55 1954.19		



Disclaimer: Plans, details and unit orientation included are indicative only and are subject to change by the developer/seller at its sole discretion without notice and/or liability. All images, including features, finishes, furnishings, view and scale are illustrative only. Final areas, orientation, dimensions, layout and materials may differ from those stated.

PORT DE LA MER Le Ciel

5 BEDROOM APARTMENT TYPE 1 BUILDING 2 - LEVEL 7





	4	
ŧ		
76	02	
1		N
	EVEL 7	W.

UNIT NO.		JITE REA	1000200	.CONY REA	TOTAL AREA	
	SQM	SQFT	SQM	SQFT	SQM	SQFT
502	493.68	5313.93	181.55	1954.19	675.23	7268.12

## **FLOOR PLANS**

**BUILDING 3** 



#### PORT DE LA MER Le Ciel

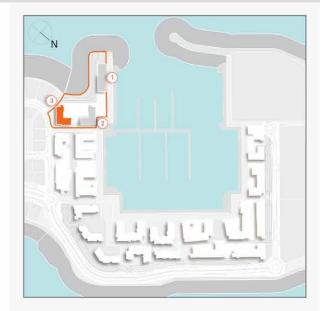
LEVEL 5

08 07 00

09 10 0 0 08 07 06

08 07 06

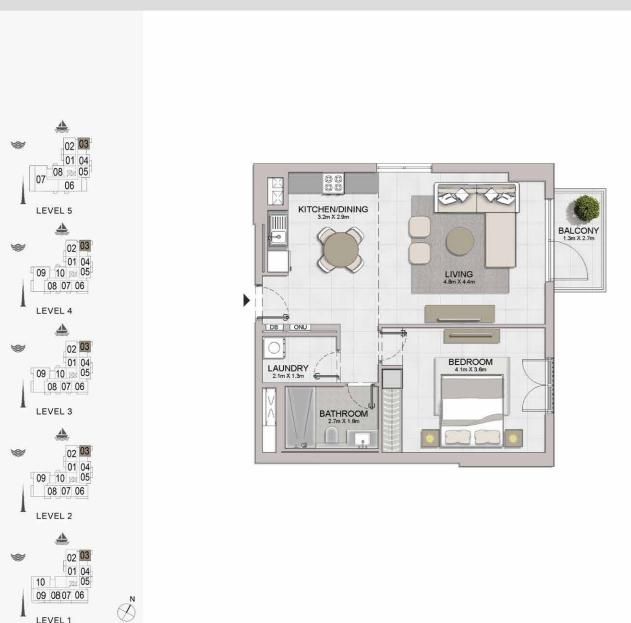




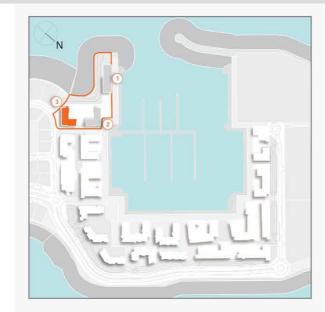


1	JNIT NC	D. SUITE			BALCONY AREA		TOTAL AREA	
			SQM	SQFT	SQM	SQFT	SQM	SQFT
101	201	301	68.61	738.51	0.00	75.24	75.60	813.75
401	501		00.01		6.99	75.24		





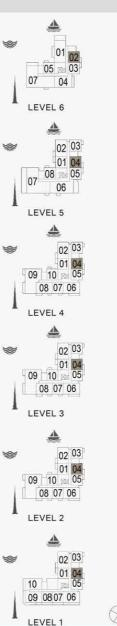
1 BEDROOM		APARTM	ENT TYPE 2
BUILDING 3	-	LEVEL	1, 2, 3, 4, 5



UNIT NO.			AREA		BALCONY AREA		TOTAL AREA	
		SQM	SQFT	SQM	SQFT	SQM	SQFT	
	103	68.58	738.19	4.27	45.96	72.85	784.15	
	203	68.65	738.94	4.27	45.96	72.92	784.90	
303	403	68.64	738.83	4.27	45.96	72.91	784.80	
	503	68.63	738.73	4.27	45.96	72.9	784.69	

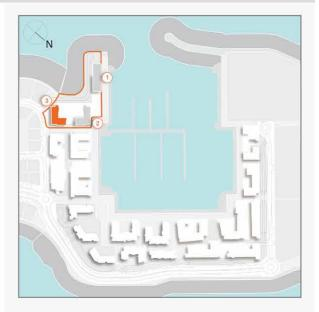
Disclaimer: Plans, details and unit orientation included are indicative only and are subject to change by the developer/seller at its sole discretion without notice and/or liability. All images, including features, finishes, furnishings, view and scale are illustrative only. Final areas, orientation, dimensions, layout and materials may differ from those stated.

#### PORT DE LA MER Le Ciel

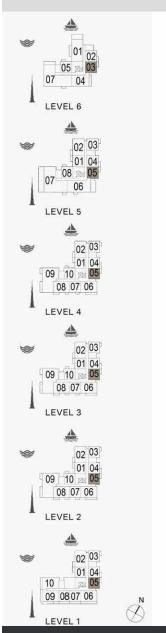




BEDROOM		APARTM	ENT TYPE 3
UILDING 3	-	LEVEL	1, 2, 3, 4, 5, 6

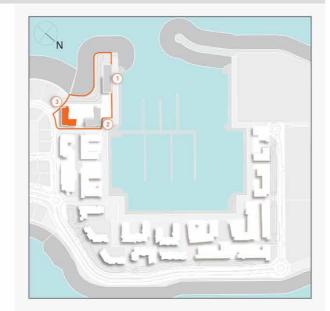


UNIT NO.			JITE REA	2765375	CONY REA	0.22	REA	
	SC		SQM	SQFT	SQM	SQFT	SQM	SQFT
104		68.79	740.45	5.41	58.23	74.20	798.68	
204	304	404	68.85	5 741.10	5.41	58.23	74.26	799.33
504	602		00.00		5.41	56.23		





BEDROOM		APARTM	ENT TYPE 4
BUILDING 3	-	LEVEL	1, 2, 3, 4, 5, 6

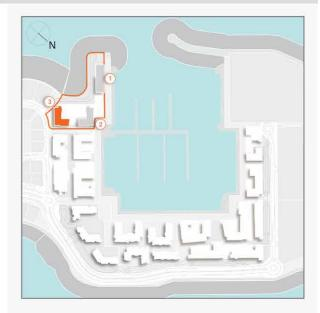


UNIT NO.			SUITE AREA		BALCONY AREA		TOTAL AREA		
		SQM	SQFT	SQM	SQFT	SQM	SQFT		
105	205	68.82	740.77	5.42	58.34	74.24	799.11		
305	405	68.82	740.77	5.41	58.23	74.23	799.01		
505	603	68.85	741.10	5.41	58.23	74.26	799.33		

Disclaimer: Plans, details and unit orientation included are indicative only and are subject to change by the developer/seller at its sole discretion without notice and/or liability. All images, including features, finishes, furnishings, view and scale are illustrative only. Final areas, orientation, dimensions, layout and materials may differ from those stated.

4

PORT DE LA MER Le Ciel





UNIT NO.			SUITE AREA		BALCONY AREA		TOTAL	
		SQM	SQFT	SQM	SQFT	SQM	SQFT	
207	307	68.88	741.42	4.27	45.96	73.15	787.38	
	407	68.90	741.63	4.27	45.96	73.17	787.60	

Disclaimer: Plans, details and unit orientation included are indicative only and are subject to change by the developer/seller at its sole discretion without notice and/or liability. All images, including features, finishes, furnishings, view and scale are illustrative only. Final areas, orientation, dimensions, layout and materials may differ from those stated.

V

LIVING

BALCONY 2.7m X 1.3m

LAUNDRY 1.6m X 2.0m

BATHROOM 1.8m X 2.7m

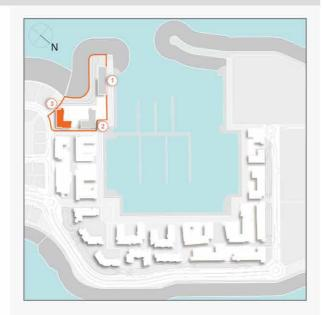
5

BEDROOM 4.2m X 3.9m

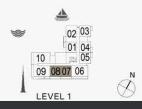
KITCHEN/DINING 2.8m X 3.2m

LAUN 1.5m X 1.8m X 2.7m BATHROOM 1.8m X 2.7m BEDROOM 3.9m X 4.2m		KITCHEN/DINING	
	TERRACE 8.2m X 1.5m		

I BEDROOM		APARTMENT	TYPE 5A
BUILDING 3	-	LEVEL 1	

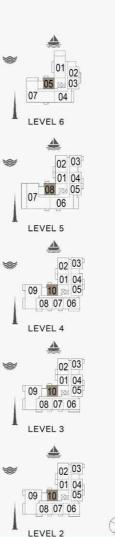


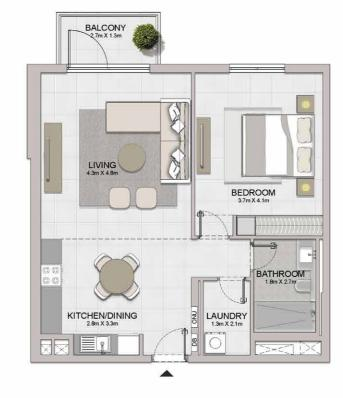
i	JNIT NO.		UITE REA	1000.000	CONY REA		DTAL REA
		SQM	SQFT	SQM	SQFT	SQM	SQFT
107	108	68.88	741.42	14.49	155.97	83.37	897.39



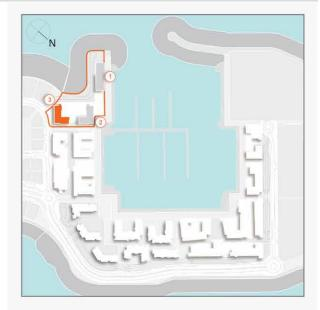
Disclaimer: Plans, details and unit orientation included are indicative only and are subject to change by the developer/seller at its sole discretion without notice and/or liability. All images, including features, finishes, furnishings, view and scale are illustrative only. Final areas, orientation, dimensions, layout and materials may differ from those stated.

PORT DE LA MER Le Ciel





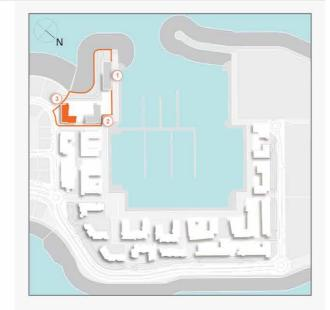
BEDROOM		APARTM	ENT TYPE 6	
BUILDING 3	-	LEVEL	2, 3, 4, 5, 6	



i	JNIT NO	ù	SUITE AREA		BALCONY AREA		TOTAL AREA	
			SQM	SQFT	SQM	SQFT	SQM	SQFT
210	310	410	68.82	82 740.77	4.07	45.96	73.09	786.73
508	605		00.02		4.27			



2 BEDROOM		APARTM	ENT TYPE 1
BUILDING 3	-	LEVEL	1, 2, 3, 4, 5



i	UNIT NO.		1000	JITE REA	10000	CONY REA	1010	REA
			SQM	SQFT	SQM	SQFT	SQM	SQFT
102	202		104.19	1121.49	6.98	75.13	111.17	1196.62
302	402	502	104.20	1121.60	6.99	75.24	111.19	1196.84

Disclaimer: Plans, details and unit orientation included are indicative only and are subject to change by the developer/seller at its sole discretion without notice and/or liability. All images, including features, finishes, furnishings, view and scale are illustrative only. Final areas, orientation, dimensions, layout and materials may differ from those stated.

4

09

02 03

01 04

10 💿 05

08 07 06

LEVEL 4

4

09 10 🗠 05

08 07 06

LEVEL 3 02 03

02 03

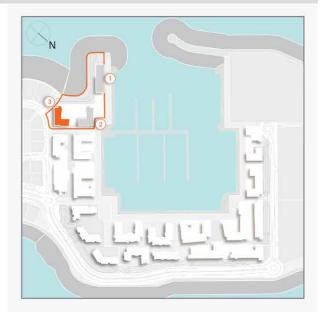
-01 04

09 10 05

08 07 06

LEVEL 2

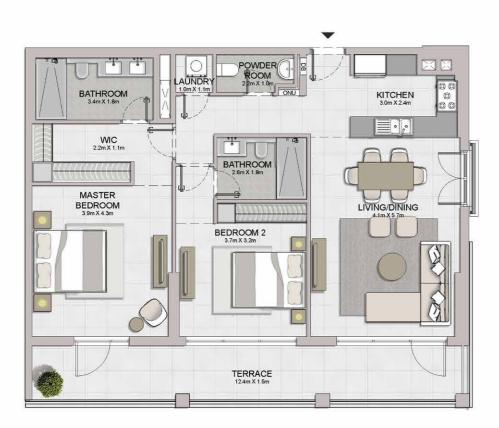
#### PORT DE LA MER Le Ciel

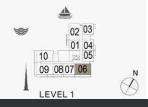




UNIT NO.		SUITE AREA		BALCONY AREA		TOTAL	
		SQM	SQFT	SQM	SQFT	SQM	SQFT
206	406	104.17	1121.28	13.97	150.37	118.14	1271.65
	306	104.17	1121.28	13.98	150.48	118.15	1271.76

2 BEDROOM APARTMENT TYPE 2A BUILDING 3 - LEVEL 1





UNIT NO.	197.2	JITE REA	BALCONY AREA		TOTAL AREA	
	SQM	SQFT	SQM	SQFT	SQM	SQFT
106	104.23	1121.92	21.65	233.04	125.88	1354.96

Disclaimer: Plans, details and unit orientation included are indicative only and are subject to change by the developer/seller at its sole discretion without notice and/or liability. All images, including features, finishes, furnishings, view and scale are illustrative only. Final areas, orientation, dimensions, layout and materials may differ from those stated.

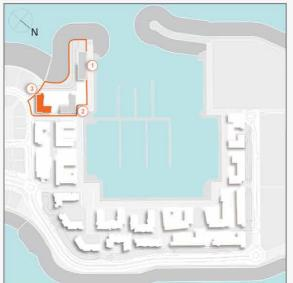
PORT DE LA MER Le Ciel

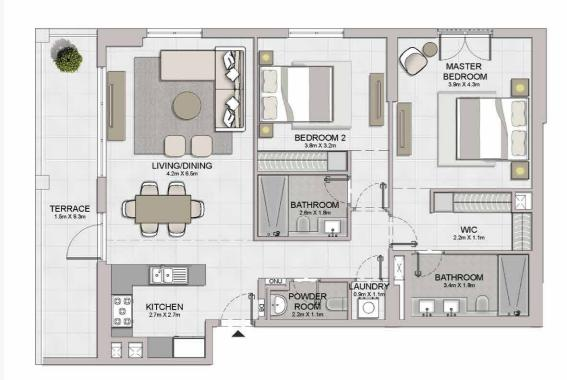
2 BEDROOM APARTMENT TYPE 3 BUILDING 3 - LEVEL 1



	KITCHEN		POWDER ROOM 2/m x 1.m ONU	LAUNDRY 13m X 1 fm	BATHROOM 34m X18m
TERRACE 1.5m X 9.5m			BATHROO 26m X18 BEDROO 3.7m X3.0		WIC 23m X1.1m MASTER BEDROOM 38m X4.3m
	TERRACE 28m X21m	1-	F 1	TERRACE 9.1m X 1.5m	

UNIT NO.		SUITE AREA		BALCONY AREA		TOTAL AREA	
	SQM	SQFT	SQM	SQFT	SQM	SQFT	
109	106.64	1147.86	42.98	462.63	149.62	1610.50	







UNIT NO.	1.1	JITE REA	BALCONY AREA		TOTAL AREA	
	SQM	SQFT	SQM	SQFT	SQM	SQFT
110	107.20	1153.89	16.26	175.02	123.46	1328.91

Disclaimer: Plans, details and unit orientation included are indicative only and are subject to change by the developer/seller at its sole discretion without notice and/or liability. All images, including features, finishes, furnishings, view and scale are illustrative only. Final areas, orientation, dimensions, layout and materials may differ from those stated.

4

LEVEL 4

4 02 03

02 03

01 04 09 10 🗠 05 08 07 06

01 04

02 03

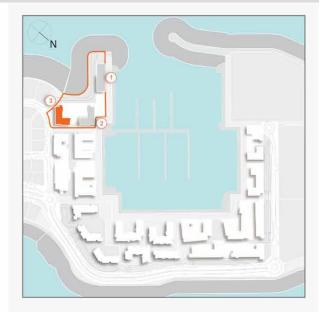
-01 04

09 10 20 05

08 07 0

LEVEL 2

#### PORT DE LA MER Le Ciel





UNIT NO.		SUITE AREA		BALCONY AREA		TOTAL AREA		
			SQM	SQFT	SQM	SQFT	SQM	SQFT
208	308	408	104.13	1120.85	11.60	124.86	115.73	1245.71

#### 2 BEDROOM APARTMENT TYPE 6 BUILDING 3 - LEVEL 5



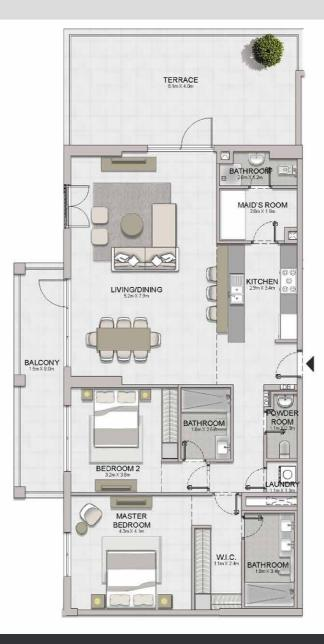


UNIT NO.	0.73	JITE REA	BALCONY AREA		TOTAL AREA	
	SQM	SQFT	SQM	SQFT	SQM	SQFT
506	147.68	1589.61	40.40	434.86	188.08	2024.48

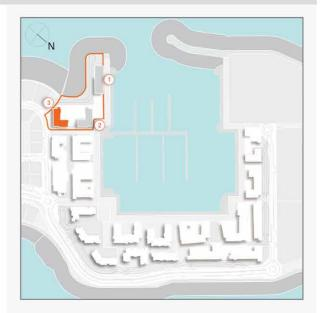
Disclaimer: Plans, details and unit orientation included are indicative only and are subject to change by the developer/seller at its sole discretion without notice and/or liability. All images, including features, finishes, furnishings, view and scale are illustrative only. Final areas, orientation, dimensions, layout and materials may differ from those stated.



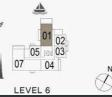
#### PORT DE LA MER Le Ciel



2 BEDROOM APARTMENT TYPE 7 BUILDING 3 - LEVEL 6



UNIT NO.		JITE REA	BALCONY AREA		TOTAL AREA	
	SQM	SQFT	SQM	SQFT	SQM	SQFT
601	139.68	1503.50	49.50	532.81	189.18	2036.32





UNIT NO.	SUITE AREA		BALCONY AREA		TOTAL AREA	
	SQM	SQFT	SQM	SQFT	SQM	SQFT
604	112.80	1214.17	14.32	154.14	127.12	1368.31



Disclaimer: Plans, details and unit orientation included are indicative only and are subject to change by the developer/seller at its sole discretion without notice and/or liability. All images, including features, finishes, furnishings, view and scale are illustrative only. Final areas, orientation, dimensions, layout and materials may differ from those stated.

PORT DE LA MER Le Ciel

02 03

02 03

02 03

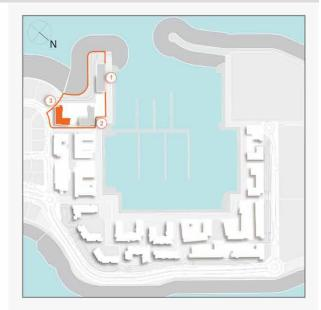
08 07 06 LEVEL 4

08 07 06

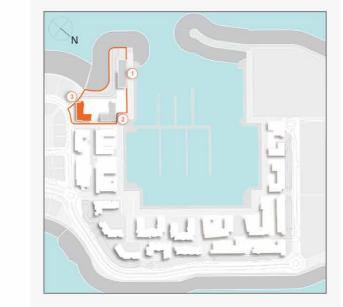
LEVEL 3

LEVEL

MASTER BEDROOM BATHROOM W.I.C. 24m×15m BALCONY 15m×8.0m LIVING/DINING ROOM **3 BEDROOM** APARTMENT TYPE 1 **BUILDING 3** - LEVEL 2, 3, 4

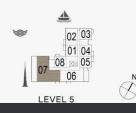


i	UNIT NO.		JITE REA	BALCONY AREA		TOTAL AREA	
		SQM	SQFT	SQM	SQFT	SQM	SQFT
	209	195.12	2100.25	21.30	229.27	216.42	2329.53
309	409	195.11	2100.15	21.30	229.27	216.41	2329.42





UNIT NO.	SUITE AREA		BALCONY AREA		TOTAL AREA	
	SQM	SQFT	SQM	SQFT	SQM	SQFT
507	492.10	5296.92	181.27	1951.17	673.37	7248.09



Disclaimer: Plans, details and unit orientation included are indicative only and are subject to change by the developer/seller at its sole discretion without notice and/or liability. All images, including features, finishes, furnishings, view and scale are illustrative only. Final areas, orientation, dimensions, layout and materials may differ from those stated.

PORT DE LA MER Le Ciel



5 BEDROOM APARTMENT TYPE 1 BUILDING 3 - LEVEL 6

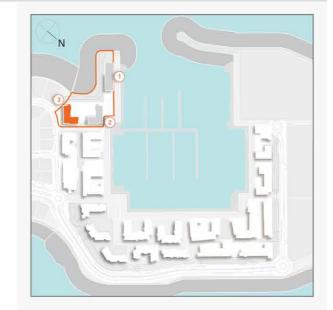


UNIT NO.		SUITE AREA		BALCONY AREA		TOTAL AREA	
	SQM	SQFT	SQM	SQFT	SQM	SQFT	
507	492.10	5296.92	181.27	1951.17	673.37	7248.09	

LEVEL




5 BEDROOM		APARTM	ENT	TYPE 1	
BUILDING 3	-	LEVEL	7		



UNIT NO,	1.1	SUITE AREA		BALCONY AREA		TOTAL AREA	
	SQM	SQFT	SQM	SQFT	SQM	SQFT	
507	492.10	5296.92	181.27	1951.17	673.37	7248.09	





### **MERAAS**

800 MERAAS (637227) or +971 4 871 3735 | meraas.com